RVIT-Z Series


Low Profile Design for OEM Applications

DESCRIPTION

The RVIT-Z series is the first in the series developed from Schaevitz[®] of flat non-contact rotary displacement sensors. The unique design of the RVIT-Z incorporates the proprietary RVIT (Rotary Variable Inductive Transformer) technology and signal conditioning circuitry on a single PCB. The RVIT-Z provides an ultra low profile, high accuracy solution for rotary and angular measurements in OEM applications. The lack of wipers, brushes, slip rings or magnetic materials eliminates wear, static friction, hysteresis and electrical noise.

Measuring a fraction the size of other rotary positioning sensors, the RVIT-Z is ideal for space critical rotary sensing applications; it is smaller, flatter and lighter than conventional rotary sensors.

Capable of absolute rotary measurement over $\pm 60^{\circ}$, and extended operation up to $\pm 75^{\circ}$ (with compromised linearity), the RVIT-Z provides unsurpassed performance over an extended operating temperature range of -40°C to 125°C. Factory



calibration and automated testing assures a nonlinearity error of less than $\pm 0.5\%$ of full scale.

The RVIT-Z provides a high degree of design flexibility for custom designs. For applications where remote sensing is required, the RVIT-Z can be tailored allowing the rotary sensing element to remain separated from the electronic circuitry by -up to 12 inches.

FEATURES

- OEM Modular Design
- Low Cost
- Contactless, No Brushes to Wear
- Absolute Rotary Measurements
- Linear Range of ±60° or 0° to 120°
- Capability for Various Inputs/Outputs
- Extremely Light Weight
- ✦ Flat Surface Mount Design
- Thin Profile

APPLICATIONS


Industrial

- Valve Position
- Pump Swash Plate Controls
- Robotics
- + HVAC, Vane Position Control
- Potentiometer Replacement

Automotive

- Pedal/Throttle Position Sensor
- Automatic Suspension
- Transmission Position Switch
- Potentiometer Replacement



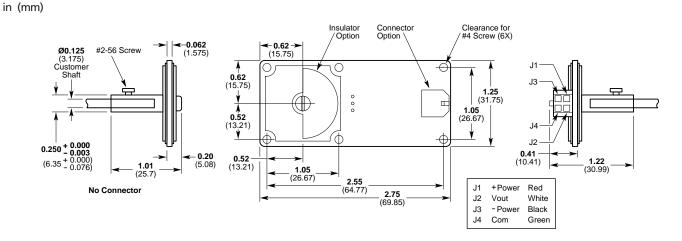




RVIT-Z Series

specifications	
Nonlinearity	±0.5% of FS (max)
Scale Factor	Factory adjustable
Input Voltage	+5, +10 to +28, ±15 VDC
Output Voltage	Factory scalable (consult factory)
Input/Output Options:	
+5 VDC Regulated	
Single Rail	Unipolar output (ie. 1 to 4 VDC, 0°set at 2.500 VDC)
	Bipolar output (ie. ± 2.5 VDC, 0°set at 0.000 VDC)
+10 to +28 VDC,	
Unregulated Single Rail	Unipolar output (ie. 1 to 4 VDC, 0°set at 2.500 VDC)
	Bipolar output (ie. ± 2.5 VDC, 0°set at 0.000 VDC)
±15 VDC Unregulated	
Single Rail	Unipolar output (ie. 1 to 4 VDC, 0°set at 2.500 VDC)
	Bipolar output (ie. ± 10 VDC, 0°set at 0.000 VDC)
PWM (Pulse Width Modulation) Output	Mark/space ratio PWM output, TTL load capable
Input Current	18 mA max
Temperature Range	-25°C to 85°C
Temperature Coefficient	
of Full Scale	±0.02% of FS/°C
Connections	3 or 4 wire, 26 AWG cable, Teflon insulated
Connector	Molex 43045-0406, keyed with lock. Mating connector sold
separately	
Mounting	6 x #4-40 screws
Bearing	Consult factory for bearing options

dimensions



Universal configuration shown. For other configurations, consult factory.

ordering information

RVIT-Z OEM sample quantities are available in the universal configuration to qualified customers.

